


GAMING CASE

M E S H INNOVATIVE METAL

CSAZ-804M

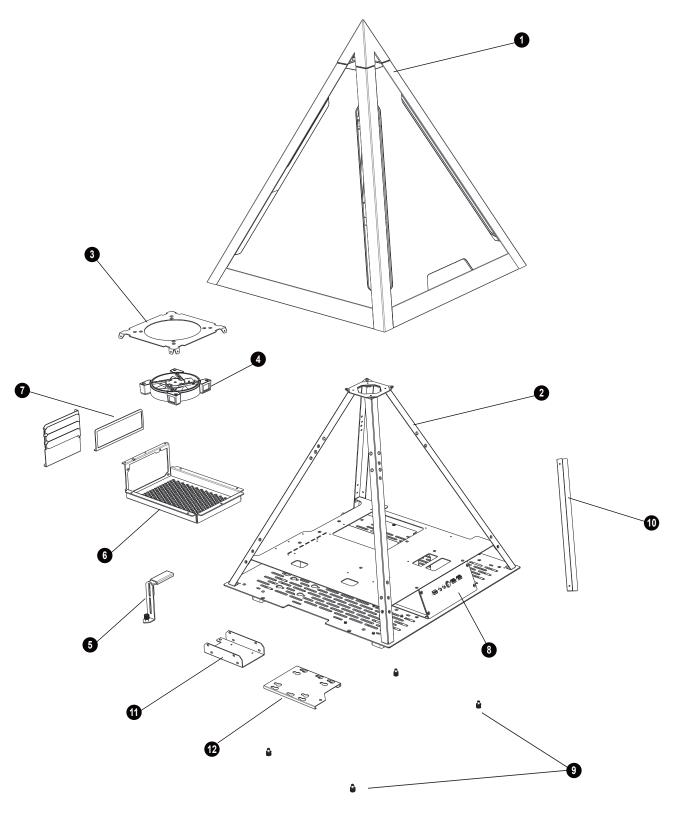


USER MANUAL

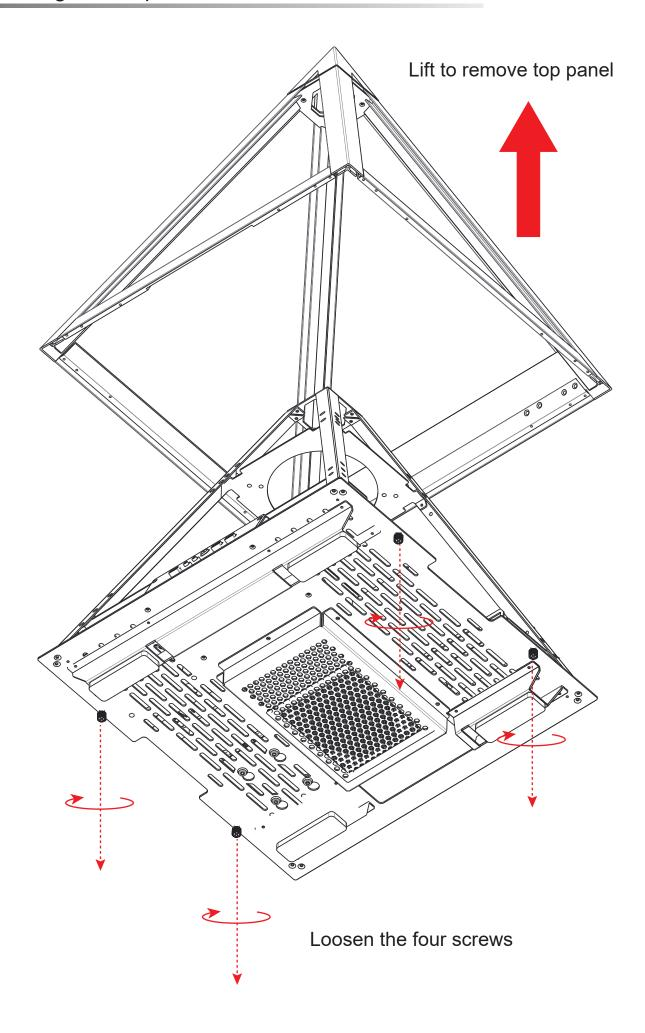
- 1. Specifications
- 2. Chassis Parts
- 3. Removing The Top Metal Mesh Panel
- 4. Overview
- 5. Power Supply Installation
- 6. 2.5"SSD / 3.5"HDD Installation
- 7. PCI-E Cable
- 8. Fan Installation
- 9. Digital RGB Fan Installation For Motherboard

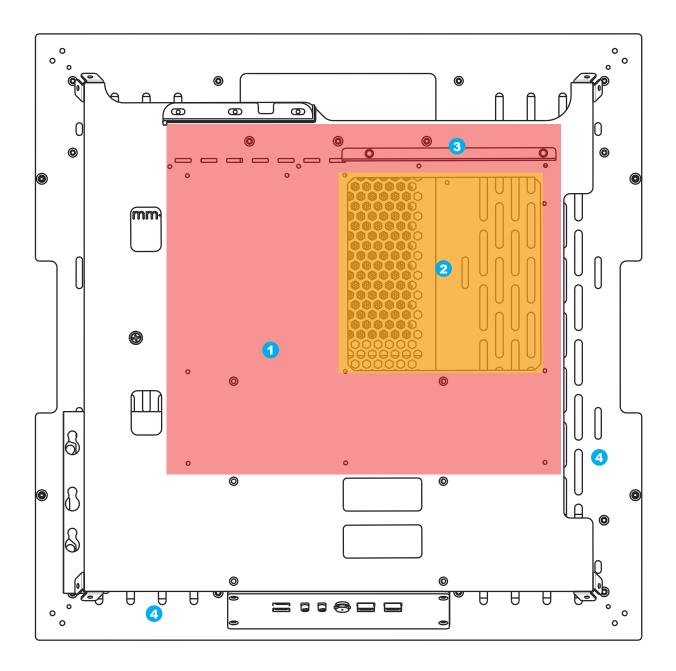
Model				
Model Name:	PYRAMID Mesh			
Model Number:	CSAZ-804M			
Specifications				
Туре:	ATX Tower			
Color:	1.5~2.0mm SPCC+ 2.5mm Aluminum			
Side Panel Window:	4 sides panel are full metal mesh			
Max. CPU Cooler Height:	UP to 95mm			
Max. GPU Length:	L=330 mm / W=150 mm / H=70 mm (Horizontal)			
Power Supply:	ATX			
Motherboard Compatibility:	<305x280mm E-ATX \ ATX \ Micro ATX \ Mini ITX			
Expansion				
External 5.25" Drive Bays:	0			
Internal 2.5" Drive Bays:	Up to 2			
Internal 3.5" Drive Bays:	Up to 1 (Convertible with 2.5"SSDx1)			
Expansion Slots:	3			
Front Ports:	2xUSB 3.0 、 HD Audio 、 Type C 、 Metal power button			
Physical Specifications				
Metal Chassis Dimensions (HxWxD)	558x490x490/22x19.3x19.3 inch			
Dimensions with Case Stand(HxWxD)	585x490x490mm/23x19.3x19.3 inch			
Weight:	12.9kgs /28.4lbs			
Features				
Metal Mesh Side Window:	The metal iron mesh not only improves the heat dissipation effect but also has the visual beauty of light transmission.			
Available Fan Ports:	1x120mm Fan port in the Top (1x 120mm Hurricane III Digital RGB Fan included) $5x120$ mm Fan port in the Bottom			
Water Cooling:	Supports radiator up to 360mm on the bottom right.			
Isolated Chamber:	ATX Power supply inside its own isolated chamber, preventing its heat from affecting other components.			
Easy Installation Cooler:	A pre-cut hole for easy installation of CPU Cooler, eliminating the need to remove the motherboard.			
Accessories:	200mm PCI-E 4.0 extension cable for VGA card (Support EATX \ ATX MB) Adjustable video card holder			

 $[\]ensuremath{\mathbb{X}}$ PWM Fan:The model comes with PWM fans and will run at top speed unless connected to a motherboard or controller.

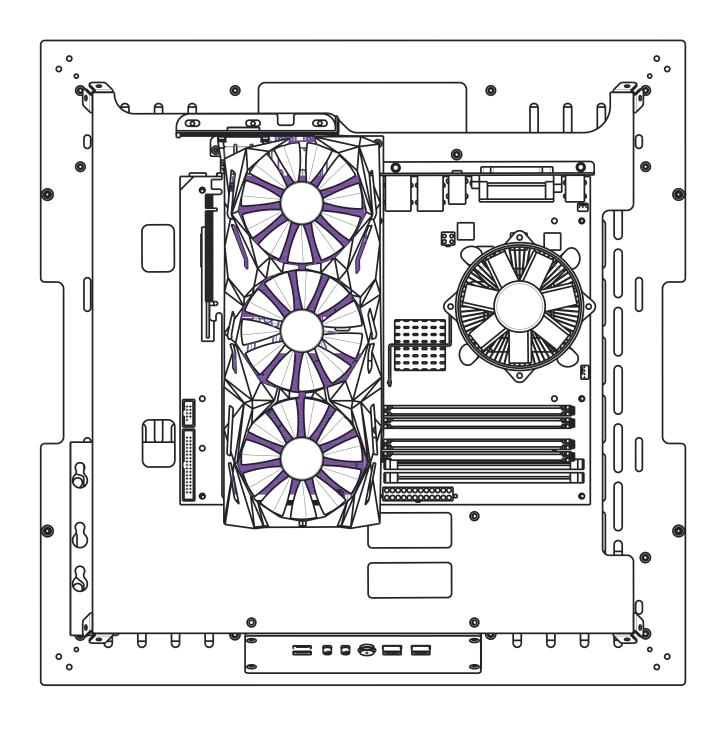


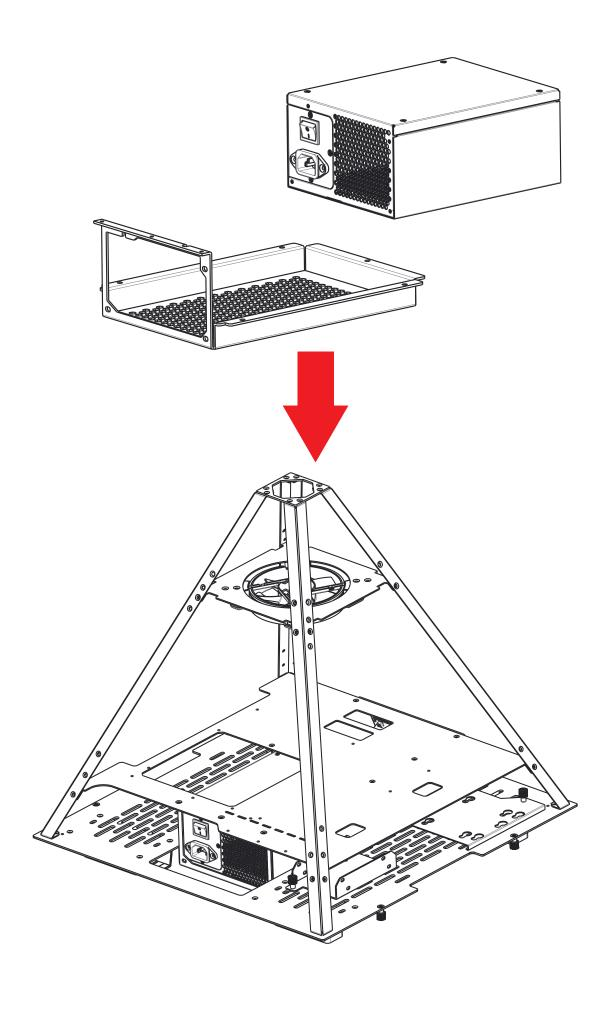
1	TOP metal mesh panel cover	7	Horizontal PCIe slot
2	Pyramid structure	8	I/O Ports: USB 3.0 x 2 , Type C, HD Audio
3	120mm/140mm fan bracket	9	Spring bolt screw of top panel cover
4	12cm ARGB Fan	10	Fan cable management cover
5	Adiustable video card holder	11	2.5"SSD brackets X1
6	Power supply rack	12	3.5"HDD /2.5"SSD spring bolt tray X1

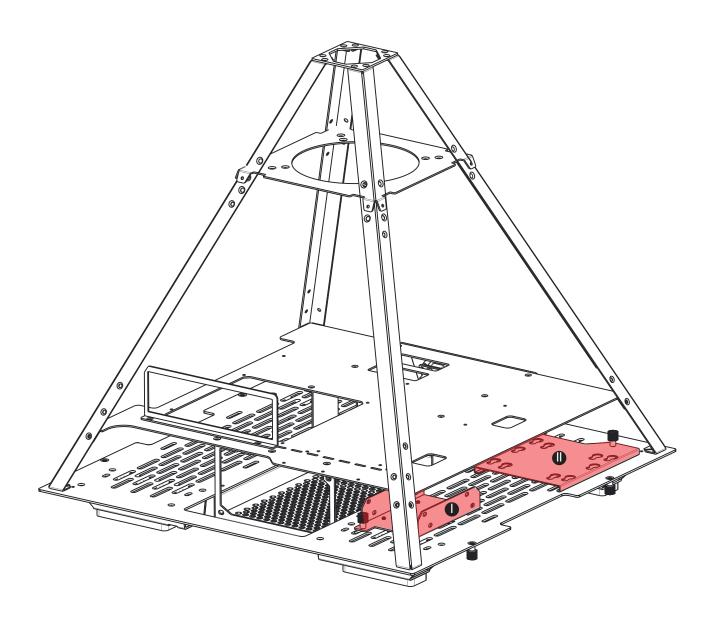




- 1 motherboard mount
- Pre-cut hole for CPU cooling
- 3 Power cord management hole
- 4 Water radiator management hole

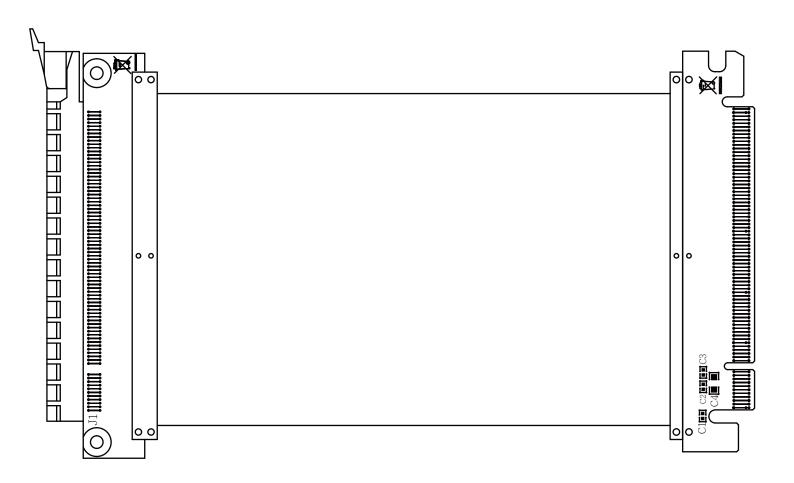




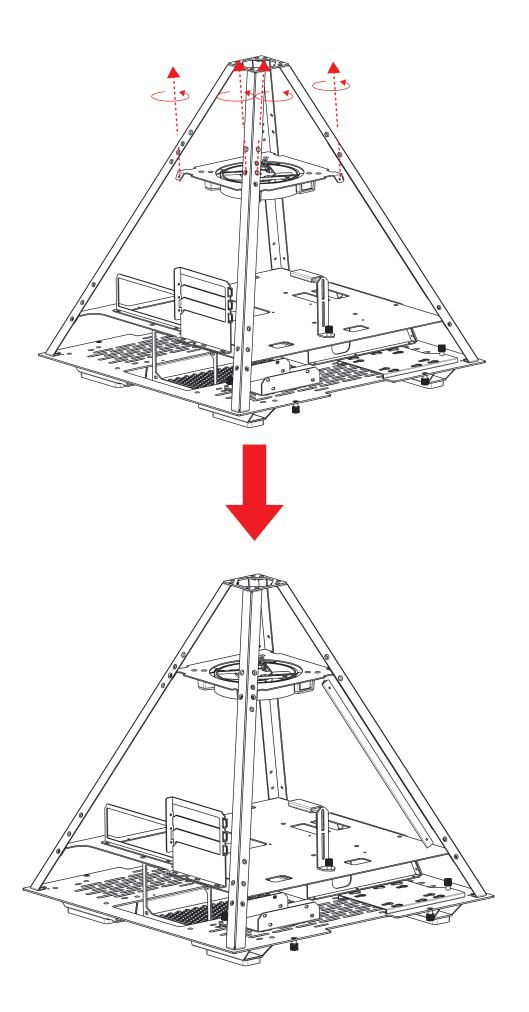


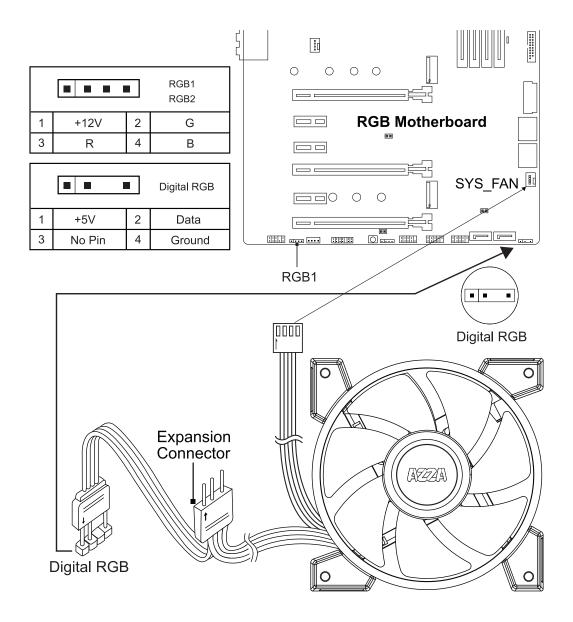
- (I) 2.5" SSD spring bolt tray: Supports up to 2.5" SSD x 2
- (II) 3.5" HDD spring bolt tray: Supports 3.5 HDD x 1 (also compatible with a 2.5" SSD)

Supports up to 2 x 120mm fan on the hard drive bay



200 mm PCI-E 4.0 Cable(Support EATX \ ATX Motherboard)





The addressable RGB fans can connect directly to the 5V addressable RGB headers of compatible motherboards, such as those from MSI™, ASUS™, Gigabyte™ and AsRock™.

Please note: Only 5V addressable headers from compatible motherboards are supported. Please do NOT connect the fan to a 12V non-addressable header.

Please check your motherboard's specifications before use. Do not go past the motherboard's allowed limits on power rating and LED count when connecting multiple fans/LED strips.

